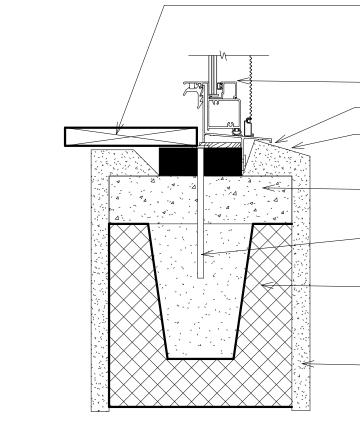


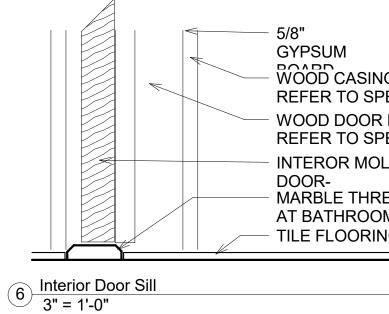
NOTES: FINISHES WILL VARY -

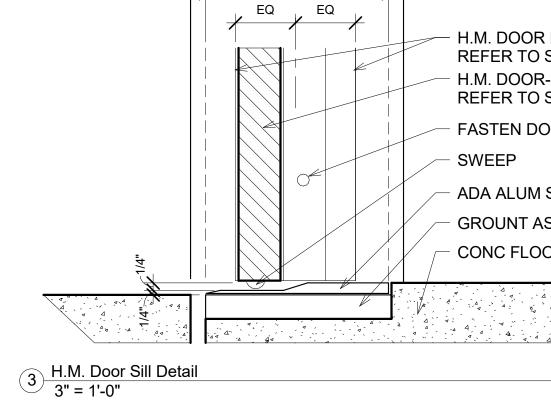
1. REFER TO FINISH SCHEDULE FOR CONE

2. ALL OPENING SIZES TO BE VERIFIED WITH MANUFACTURE BEFORE CONSTRUCTION



9 Window Sill Detail 3" = 1'-0"





CMU

7 5/8"

					and the second sec	P has	gen		1	
DOOR FRAME- R TO SCHEDULE		Eugene R Fagan III Architect #11668 3432 A West 45th Street West Palm Beach, FI 33418 (561) 385-4514 Eugene@FaganArchitect.com								
DOOR- R TO SCHEDULE EN DOOR PER NOA										
EP										
ALUM SILL JNT AS NEEDED C FLOOR SLAB	-									
	-									
			EW MO		SER		- STR			GINEER
		513 US SUITE NORTH 561-88 AMOR	109 H PALI 1-8999	M BEA(CH, FL			8		
ASING- O SPECS OOR FRAME- O SPECS		Consul BD BA 381 S.I POMP 954-46 BACH	CH DE E. 10T ANO B 1-4314	H STRE EACH, 1	ET FLOF	RIDA 3	3060	CHANIC	AL EN	GINEERS
R MOLDED THRESHOLD <u>:</u> ROOMS- ONLY ORING										
		Seal								
		No.			Des	scripti	on			Date
WINDOW SILL- REFER TO FINISH SCHEDULE										
1/2" SLOPE DOWN — POUR UP W/ CONC AS NEEDED										
FASTEN WINDOW PER N.O.A.										
CONC BOND BEAM- REFER TO STRUCTURALS										
— 3/4" STUCC0 (PROTLNAD CEMENT PLASTER)										
		Sea Ya Holdings								
								cle S		
		Droiget	numt		ノロ	. 1 /	۱L		ect N	umbor
		Project Date		51				гЮJ	lssu	umber e Date
NDITIONS OF FINISH		Drawn I Checke	-							Author hecker

3" = 1'-0"

A-7.1

Scale